HOMER POLICE DEPARTMENT



2022 ANNUAL STATISTICAL REPORT

Homer Police Department

Purpose of the Report:

- To report to the citizens of Homer the yearly activity of the police department.
- To reflect upon the current criminal activity and compare it to the past.
- To identify trends and changes in criminal activity. Many factors influence these numbers
 including population changes, economics, reporting procedures, allocation of department
 personnel, and law revisions. These factors should be kept in mind while reviewing this report.

Permission is given to freely copy and use this information. Every effort is made to ensure these numbers are as accurate as possible. Any numbers found in error are corrected in the following report.

Organization of the Report:

This report contains statistics of offenses and incidents defined by the FBI in the Uniform of Crime Report (UCR) as well as the statistics of offenses and incidents defined by the State of Alaska and the Homer Police Department.

UCR is a national crime reporting system administrated by the FBI. This program provides a nationwide view of crime based on the monthly submission of statistics by law enforcement agencies. UCR facilitates the comparison of the crime trends between Homer and other cities in the nation.

Source of Data:

The numbers were extracted from the 2022 Incident and Arrest Logs, monthly reports and past yearly reports kept by the Homer Police Department.

Homer Police Department Goals

- Actively and aggressively investigate all criminal activity that occurs within the City of Homer.
- Work with the community to address citizen concerns and create a positive and safe environment for growth and public prosperity.
- Promote and maintain crime prevention activities with an emphasis on citizen involvement, public awareness and education.
- Maintain a highly trained, professional police force that is prepared to respond to all emergencies and provide a rapid and safe resolution to all calls for service.

Homer Police Department Mission Statement

To protect the public from criminal wrong doing, keep the peace and maintain order, assist in the orderly flow of traffic, serve the public in times of emergency and enforce the law of the land.

Copies of this document may be obtained from:

Homer Police Department Mark H. Robl, Chief of Police 625 Grubstake Avenue Homer, AK 99603 Ph: (907) 235-3150

Fax: (907) 235-3151 Email: police@ci.homer.ak.us

TABLE OF CONTENTS

| REPORTED INCIDENTS BY CATEGORY | 4 |
|---|-------|
| REPORTED INCIDENTS | 5 |
| SUMMARY OF ARREST CHARGES | 6 |
| NUMBER OF CHARGES ASSESSED | 6 |
| SUMMARY OF ARRESTS | 7 |
| COMPARISION OF ADULT & JUVENILE ARREST CHARGES FOR 2022 | 7 |
| DISTRIBUTION OF CHARGES 2022 | 8 |
| DRUG/ALCOHOL RELATED ARRESTS 2022 | 8 |
| MALE/FEMALE ARREST CHARGE RATIO: 2022-2013 | 8 |
| MISDEMEANOR & FELONY RELATED CHARGES: 2022-2013 | 8 |
| CRIMES REPORT: PROPERTY & VIOLENT 2022 | 9 |
| NUMBER OF REPORTED PROPERTY AND VIOLENT CRIMES | 9 |
| ANALYSIS OF MAJOR PROPERTY CRIMES | 9 |
| ANALYSIS OF MAJOR VIOLENT CRIMES | 9 |
| DISTRIBUTION OF MAJOR OFFENSE BY PERCENTAGE | 10 |
| CITATIONS 2022 | 11 |
| MOTOR VEHICLE ACCIDENTS 2022 | 11 |
| HOMER COMMUNITY JAIL PRISONERS HOUSED | 12 |
| HOMER COMMUNITY JAIL DAYS SERVED | 13 |
| GLOSSARY | 14-15 |

REPORTED INCIDENTS BY CATEGORY

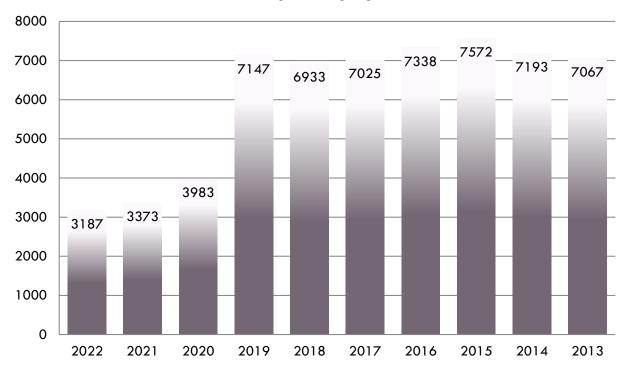
| CALL CODE | 2022 | CALL CODE | 2022 |
|-----------------------------|-----------|-------------------------------|------------|
| 911 Hang Up | 482 | Human Trafficking | 0 |
| Abandoned Vehicle | 38 | Kidnap | 0 |
| Accident - non Vehicle | 0 | Liquor Laws | 0 |
| Aircraft | 0 | Litter / Illegal Dumping | 5 |
| Alarm | 107 | Lost / Found Property | 15 |
| Animal Call | 61 | Miscellaneous | 6 |
| Arson | 1 | Missing Person | 5 |
| Assault | 40 | Murder | 0 |
| Agency Assist | 206 | Off Highway Vehicle Complaint | 1 <i>7</i> |
| Assist Medical | <i>57</i> | Patrol Request | 60 |
| Assist Motorist | 42 | Public Appearance | 19 |
| Assist Public | 135 | Public Order | 0 |
| Burglary | 6 | Recovered Stolen Property | 0 |
| Child Support | 0 | Recovered Stolen Vehicle | 2 |
| Citizen Feedback | 2 | REDDI Report | 213 |
| Civil Issue | 121 | | 0 |
| Collision | 125 | • | 0 |
| Commercial Vehicle Offense | 0 | Security Check | 5 |
| Computer Crime | 0 | Serve Court Documents | 22 |
| Custodial Interference | 0 | Sex Offense | 18 |
| Damage Property | 34 | - · · 9 | 4 |
| Deceased person | 24 | | 7 |
| Disturbance | 205 | | 199 |
| Drugs | | Terroristic Threatening | 3 |
| Driving Under the Influence | 83 | Theft – Non Vehicle | 93 |
| Endangerment - Adult | 1 | Theft – Vehicle | 15 |
| Endangerment - Child | 0 | Traffic | 115 |
| Escape | 0 | Transport | 0 |
| Extort / Blackmail | 0 | Trespass | 103 |
| Fire | | Violate Conditions of Release | 55 |
| Forgery / Fraud | 27 | Warrant Arrest | 75 |
| Fugitive from Justice | 1 | Weapons Offense | 1 |
| Gaming Laws | - | Welfare Check | 263 |
| Harassment | | Search and Rescue | 0 |
| HAZMAT | 1 | Wildlife Call | 2 |
| | | | |
| | | TOTAL INCIDENTS 2022 | 3187 |

REPORTED INCIDENTS

| MONTH | 2022 INCIDENTS | 2021 INCIDENTS | 2020 INCIDENTS | 2019 INCIDENTS | 2018 INCIDENTS |
|-----------|-------------------|-------------------|-------------------|-------------------|-------------------|
| January | 245 | 215 | 425 | 432 | 372 |
| February | 240 | 198 | 433 | 371 | 375 |
| March | 251 | 212 | 341 | 469 | 454 |
| April | 238 | 246 | 308 | 525 | 523 |
| May | 316 | 319 | 361 | 681 | 638 |
| June | 344 | 343 | 335 | 714 | 686 |
| July | 335 | 413 | 370 | 855 | 850 |
| August | 290 | 346 | 391 | 828 | 767 |
| September | 271 | 318 | 317 | 621 | 669 |
| October | 238 | 289 | 244 | 688 | 620 |
| November | 189 | 235 | 236 | 482 | 490 |
| December | 230 | 239 | 222 | 481 | 489 |
| TOTAL | 3187 | 3373 | 3983 | 7147 | 6933 |
| % CHANGE | -5.8% | -15.3% | -44.2% | +3.1% | -1.3% |

REPORTED INCIDENTS

2022-2013

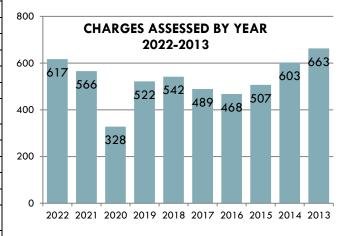


SUMMARY OF ARREST CHARGES*

| Group A CHARGES | 2022 | 2021 | 202 Adult | |
|---|------|------|--------------|---|
| Animal Cruelty | 0 | 0 | | |
| Arson | 0 | 0 | | |
| Assault: Simple | 45 | 38 | 43 | 2 |
| Assault: Aggravated | 29 | 25 | 29 | |
| Assault: Intimidation | 0 | 1 | | |
| Burglary | 5 | 5 | 5 | |
| Counterfeiting/Forgery | 0 | 4 | 0 | |
| Destruction/Damage/Vandalism | 29 | 17 | 25 | 4 |
| Drugs: MICS I | 0 | 16 | 0 | |
| Drugs: MICS II | 9 | 15 | 9 | |
| Drugs MICS III | 7 | 30 | 7 | |
| Drugs MICS IV-MICS VI | 26 | 31 | 23 | 3 |
| Embezzlement | 0 | 0 | 0 | |
| Fraud | 7 | 0 | 7 | |
| Gambling | 0 | 0 | 0 | |
| Homicide/Murder | 4 | 1 | 4 | |
| Human trafficking | 0 | 0 | 0 | |
| Kidnap | 1 | 2 | 1 | |
| Larceny: Theft I | 0 | 0 | 0 | |
| Larceny: Theft II | 3 | 12 | 3 | |
| Larceny: Theft III | 0 | 4 | 0 | |
| Larceny: Theft IV | 22 | 23 | 17 | 5 |
| Larceny: Vehicle Theft | 3 | 0 | 3 | 5 |
| Prostitution | 0 | 0 | 0 | |
| Pornography/Obscene Material | 0 | 4 | 0 | |
| Robbery | 0 | 0 | 0 | |
| Sex Offenses | 10 | 2 | 10 | |
| Weapons Offense | 14 | 31 | 14 | |
| Group B CHARGES | | - 01 | 17 | |
| Disorderly Conduct | 30 | 19 | 30 | |
| Driving While Intoxicated | 76 | 98 | 76 | |
| Refuse Chemical Test(Misd or Felony) | 22 | 25 | 22 | |
| Liquor Law Violations | 3 | 0 | 3 | |
| Trespass | 21 | 24 | 21 | |
| Reckless Endangerment | 7 | 4 | 6 | 1 |
| Resisting Arrest | 7 | 10 | 7 | |
| TRO Violation | 11 | 6 | 11 | |
| Unlawful Contact 1 st /2 nd Degree (DV) | 68 | 2 | 68 | |
| Vehicle Tampering | 3 | 0 | 3 | |
| Violation of Conditions of Release | 86 | 62 | 86 | |
| Warrant Arrest (FTA) ** | 59 | 45 | 59 | |
| Fugitive from Justice ** | 1 | 1 | 1 | |
| Probation Violation | 0 | 0 | 0 | |
| Protective Custody | 0 | 0 | 0 | |
| Harassment | 3 | 5 | 3 | |
| Obstruct Justice | 21 | 16 | 21 | |
| Traffic Offenses | 45 | 34 | 43 | 2 |
| | | | | |

*Numbers representative of charges and not individual people

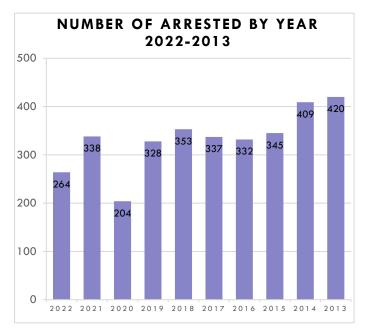
| CHARGES ASSSESSED BY MONTH 2022-2018 | | | | | |
|---|-------|-------|--------|-------|--------|
| MONTH | 2022 | 2021 | 2020 | 2019 | 2018 |
| January | 68 | 45 | 40 | 25 | 17 |
| February | 70 | 41 | 11 | 32 | 32 |
| March | 82 | 9 | 30 | 21 | 48 |
| April | 63 | 56 | 7 | 20 | 32 |
| May | 47 | 69 | 29 | 49 | 36 |
| June | 56 | 46 | 46 | 69 | 69 |
| July | 41 | 44 | 22 | 71 | 49 |
| August | 36 | 39 | 33 | 54 | 60 |
| September | 66 | 106 | 30 | 36 | 47 |
| October | 8 | 32 | 36 | 56 | 73 |
| November | 43 | 45 | 36 | 41 | 37 |
| December | 37 | 34 | 8 | 48 | 42 |
| TOTAL | 617 | 566 | 328 | 522 | 542 |
| % CHANGE | +8.2% | +72.5 | -37.2% | -3.7% | +10.8% |



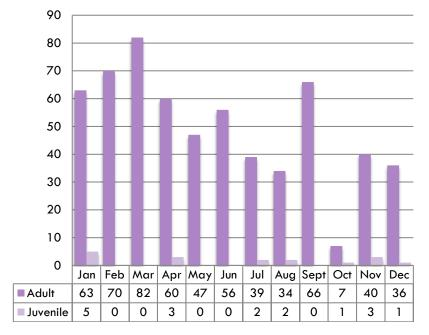
^{**}Warrant Arrest and Fugitive from Justice totals not counted in total charges numbers as they are not new charges.

SUMMARY OF ARRESTS

| NUMBER OF PERSONS ARRESTED BY MONTH 2022-2018 | | | | | | |
|--|------|--------|--------|-------|-------|--|
| | 2022 | 2021 | 2020 | 2019 | 2018 | |
| January | 21 | 25 | 24 | 18 | 17 | |
| February | 20 | 21 | 9 | 23 | 23 | |
| March | 28 | 10 | 20 | 17 | 29 | |
| April | 22 | 25 | 5 | 18 | 24 | |
| May | 21 | 43 | 17 | 35 | 25 | |
| June | 30 | 36 | 23 | 32 | 44 | |
| July | 25 | 34 | 17 | 32 | 35 | |
| August | 21 | 30 | 23 | 32 | 36 | |
| September | 31 | 37 | 23 | 24 | 30 | |
| October | 7 | 25 | 19 | 38 | 40 | |
| November | 19 | 27 | 18 | 26 | 24 | |
| December | 19 | 25 | 6 | 33 | 26 | |
| TOTAL | 264 | 338 | 204 | 328 | 353 | |
| % CHANGE | -28% | +50.8% | -37.8% | -7.1% | +4.7% | |



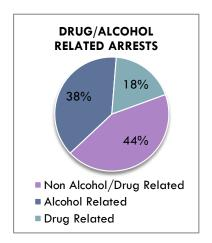
COMPARISION OF ADULT & JUVENILE ARREST CHARGES FOR 2022

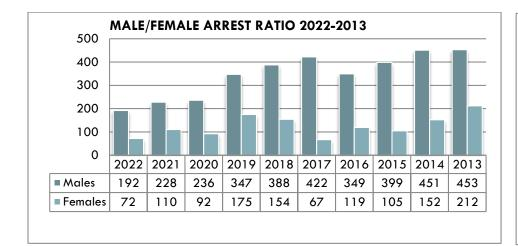


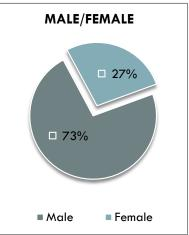


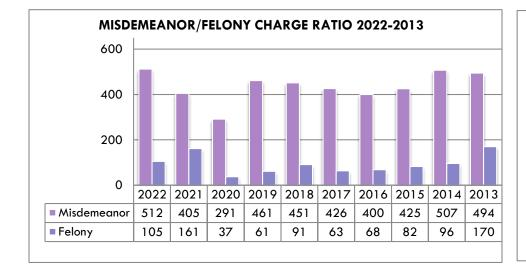
DISTRIBUTION OF CHARGES 2022

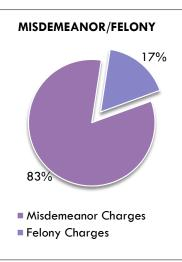
| YEARLY TOTALS | ADULTS | JUVENILES | TOTALS | DRUG RELATED | ALCOHOL RELATED |
|------------------|--------|------------|--------|-----------------|--------------------|
| ARRESTS | 251 | 13 | 264 | 48 | 101 |
| CHARGES | 600 | 1 <i>7</i> | 617 | | |
| FELONIES | 102 | 3 | 105 | | |
| MISDEMEANORS | 498 | 14 | 512 | | |
| WARRANTS | 60 | 0 | 60 | | |







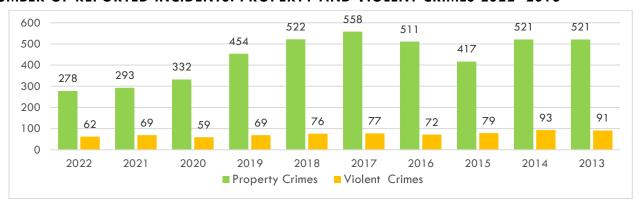




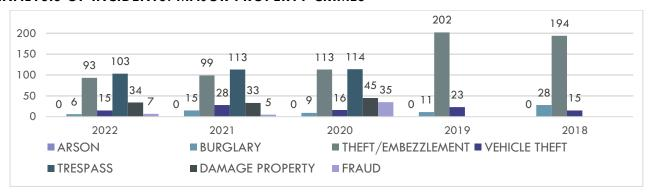
CRIMES REPORT: PROPERTY & VIOLENT

| PROPERTY CRIMES 2022 | Reported | Charges | VIOLENT CRIMES 2022 | Reported | Charges |
|----------------------|-----------|-----------|---------------------|-----------|-----------|
| | Incidents | presented | | Incidents | presented |
| ARSON | 0 | 0 | ASSAULT | 40 | 74 |
| BURGLARY | 6 | 5 | RESISTING ARREST | 0 | 7 |
| THEFT / EMBEZZLEMENT | 93 | 25 | ROBBERY | 0 | 0 |
| FRAUD / FORGERY | 27 | 7 | SEX ABUSE/ASSAULT | 18 | 10 |
| TRESPASS | 103 | 21 | STALKING | 4 | 0 |
| DAMAGE PROPERTY | 34 | 29 | KIDNAP | 0 | 1 |
| VEHICLE THEFT | 15 | 3 | HOMICIDE | 0 | 4 |
| TOTALS | 278 | 90 | TOTALS | 62 | 96 |

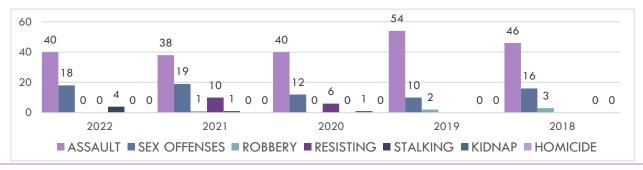
NUMBER OF REPORTED INCIDENTS: PROPERTY AND VIOLENT CRIMES 2022- 2013



ANALYSIS OF INCIDENTS: MAJOR PROPERTY CRIMES

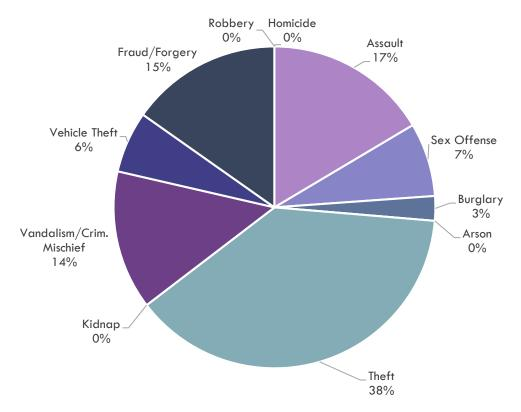


ANALYSIS OF INCIDENTS: MAJOR VIOLENT CRIMES



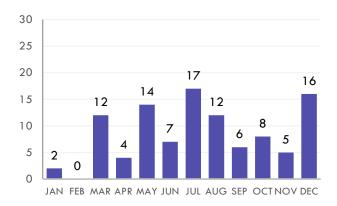
DISTRIBUTION OF MAJOR OFFENSE BY PERCENTAGE CHARGED IN 2022

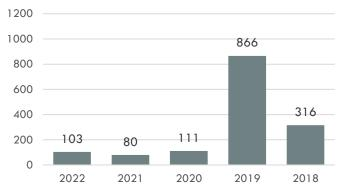
| TYPE | NUMBER | OF INCIDENTS |
|-----------------------------|--------|--------------|
| Arson | = | 0 |
| Assault | = | 40 |
| Burglary | = | 6 |
| Fraud/Forgery | = | 27 |
| Kidnap | = | 0 |
| Homicide | = | 0 |
| Robbery | = | 0 |
| Sex Offenses | = | 18 |
| Theft/Embezzlement | = | 93 |
| Vandalism/Criminal Mischief | = | 34 |
| Vehicle Theft | = | 15 |
| | | |



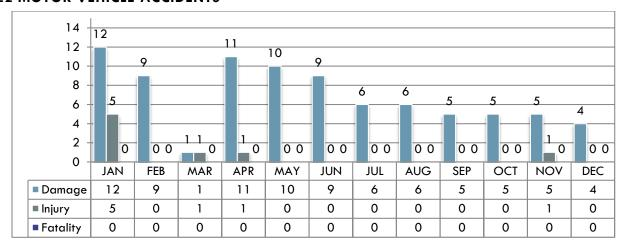
CITATIONS 2022

TRAFFIC CITATIONS ISSUED 2022-2018

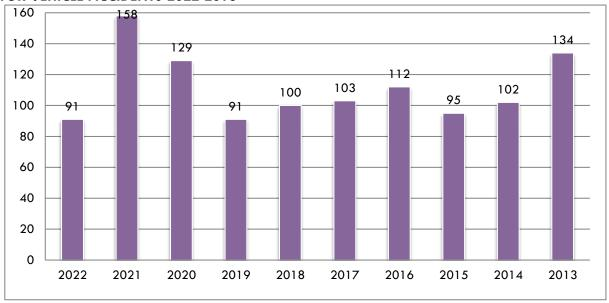




2022 MOTOR VEHICLE ACCIDENTS



MOTOR VEHICLE ACCIDENTS 2022-2013



HOMER COMMUNITY JAIL

Number of Prisoners Housed

2022

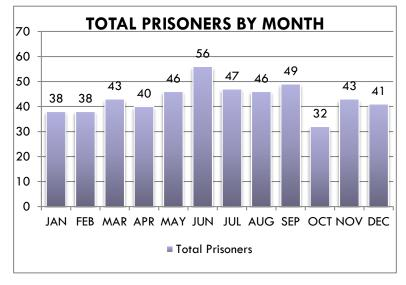
| TOTALS | 279 | 204 | 36 | 519 |
|-----------|-------------------|--------------------|------------------------|-------------------------|
| December | 16 | 19 | 6 | 41 |
| November | 21 | 19 | 3 | 43 |
| October | 9 | 21 | 2 | 32 |
| September | 31 | 15 | 3 | 49 |
| August | 24 | 18 | 4 | 46 |
| July | 25 | 21 | 1 | 47 |
| June | 33 | 18 | 5 | 56 |
| May | 23 | 21 | 2 | 46 |
| April | 22 | 13 | 5 | 40 |
| March | 28 | 15 | 0 | 43 |
| February | 27 | 9 | 2 | 38 |
| January | 20 | 15 | 3 | 38 |
| MONTH | City Prisoners | State Prisoners | Sentenced Prisoners | Total Prisoners 2022 |
| | C *- | | 6 | T . 15. |

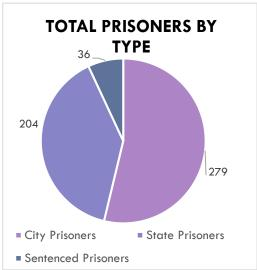
2021

| City Prisoners | State Prisoners | Sentenced Prisoners | Total Prisoners 2021 |
|-------------------|--------------------|------------------------|-------------------------|
| 19 | 18 | 1 | 38 |
| 21 | 14 | 2 | 37 |
| 4 | 12 | 0 | 16 |
| 19 | 11 | 0 | 30 |
| 34 | 13 | 2 | 49 |
| 35 | 15 | 0 | 50 |
| 41 | 14 | 0 | 55 |
| 29 | 17 | 0 | 46 |
| 34 | 11 | 2 | 47 |
| 25 | 13 | 2 | 40 |
| 23 | 12 | 1 | 32 |
| 3 | 15 | 0 | 44 |
| 304 | 165 | 15 | 484 |

NUMBER OF PRISONERS HOUSED

2022





HOMER COMMUNITY JAIL

Total Days Served by Prisoners

2022

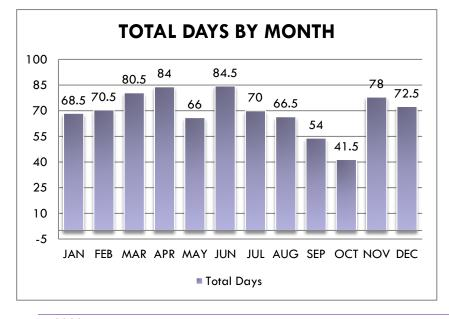
| MONTH | City | State | Sentenced | Total Days |
|-----------|-----------|-----------|-----------|------------|
| | Prisoners | Prisoners | Prisoners | 2022 |
| January | 45 | 15.5 | 8 | 68.5 |
| February | 52.5 | 17.5 | .5 | 70.5 |
| March | 64 | 16.5 | 0 | 80.5 |
| April | 39.5 | 23.5 | 21 | 84 |
| May | 21 | 31.5 | 13.5 | 66 |
| June | 40.5 | 28 | 16 | 84.5 |
| July | 28 | 36.5 | 5.5 | 70 |
| August | 39.5 | 14 | 13 | 66.5 |
| September | 31.5 | 13.5 | 9 | 54 |
| October | 11 | 21 | 9.5 | 41.5 |
| November | 26.5 | 35.5 | 16 | 78 |
| December | 23 | 29 | 20.5 | 72.5 |
| TOTALS | 422 | 282 | 132.5 | 836.5 |

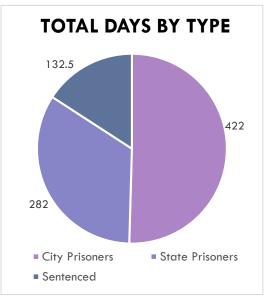
2021

| City | State | Sentenced | Total Days |
|-------------------|-----------|-----------|------------|
| City Prisoners | | | 2021 |
| | Prisoners | Prisoners | |
| 25.5 | 41 | 11 | 77.5 |
| 28.5 | 35 | 3.5 | 67 |
| 2.5 | 26 | 0 | 28.5 |
| 24 | 6 | 0 | 30 |
| 30 | 30 | 5 | 65 |
| 46.5 | 27 | 0 | 73.5 |
| 34.5 | 29.5 | 0 | 64 |
| 28.5 | 25.5 | 0 | 54 |
| 50.5 | 11 | 6 | 67.5 |
| 40.5 | 44.5 | 3.5 | 88.5 |
| 26.5 | 19 | 5 | 50.5 |
| 35 | 62.5 | 21.5 | 119 |
| 372.5 | 357 | 55.5 | 785 |

NUMBER OF DAYS SERVED BY PRISONERS

2022





GLOSSARY

Arrests - For each person arrested only the most serious crime is reported to the FBI by the UCR report, providing a body count.

Assault - An unlawful attack by one person upon another for the purpose of inflicting severe or aggravated bodily injury, or place the person in fear.

AST - Alaska State Troopers

Burglary - The unlawful entry of a structure including motorhomes, with the intent to commit a crime. The use of force to gain entry is not required to classify an offense as burglary.

Domestic Violence - Those crimes against the person consisting of harassment, criminal trespass and assault. The incident is considered domestic violence when the victim is a spouse or a former spouse; a parent, grandparent, child or grandchild; a member of the social unit comprised of those living together in the same dwelling; or a person who is not a spouse or former spouse but who previously lived in a spousal relationship or is in or has been in a dating courtship or engagement relations with the person committing the act. Domestic assault is designated in the Assault/Family categories.

DV Writ Service (Domestic Violence Writ) - A special type of restraining order issued by the court when convinced that the applicant has been, or will likely be, subject to domestic violence.

DWLR/S/C - Operating a motor vehicle while operator's license is suspended, revoked or cancelled: Violation or in some limited cases an A Misdemeanor offense.

Fugitive from Justice – An individual arrested on an arrest warrant from a state other than Alaska.

HPD - Homer Police Department

Incident - Initial request for service; service provided by HPD.

NIBRS (National Incident Based Reporting System) - Replaced UCR, effective Jan 1, 2021.

Property Crime - Offense involving property only. No assault to persons are involved. Categories involved: arson, burglary, embezzlement/theft, fraud, forgery, trespass, vandalism/criminal mischief, and vehicle theft.

Robbery - The taking or attempting to take anything of value from the care, custody, or control of a person or persons by force or threat of force or violence and/or putting the victim in fear.

Service Request - All offenses or services stemming from the initial incident.

Sex Offense - Includes such offenses as: sexual abuse/assault of a minor, exploitation of a minor, incest, indecent exposure, enticement of a minor, and other offenses against minors.

Sexual Abuse - Any sexual contact of a child 15 years of age or younger by someone 4 or more years older than the victim OR any sexual contact of a child under the age of eighteen by someone occupying a position of authority over that child. (The "adult" or "juvenile" classifications denote the status of the person committing the crime.)

GLOSSARY (Cont.)

Sexual Assault - Any sexual contact with another person without consent of that person. (Note that this definition uses the term "person" and does not specify that it must be a female.) The "adult" or "juvenile" classifications denote the status of the person committing the crime.

Theft - The unlawful taking, carrying, leading, or riding away of property from the possession or constructive possession of another. Does not include embezzlement, "con" games, forgery, and worthless checks.

Theft I – Theft is committed and the value of the property or service is \$25,000 or more.

Theft II – Theft is committed and the value of the property or service is more than \$750, but less than \$25,000 – or the property is a firearm.

Theft III – Theft is committed and the value of the property or service is \$250 or more, but less than \$750.

Theft IV – Theft is committed and the value of the property or service is less than \$250.

Theft of Vehicle - The theft or attempted theft of a motor vehicle. This does not include taking of a motor vehicle for temporary use by those persons having lawful access.

TRO Violation - Violating the terms of a domestic violence writ.

UCR (Uniform Crime Reporting) - A nationwide voluntary program of reporting crimes; administered by the FBI. A standard used by all participating agencies, which measures crime statistics and trends.

Violent Crime - Offense involving assault to a person. Categories involved: assaults, resisting arrest, robbery, sex abuse/assault, stalking, kidnapping and murder.

